#### DOI: 10.1111/bcpt.13485

### ORIGINAL ARTICLE

### Basic & Clinical Pharmacology & Toxicology

# Postponement of cardiovascular outcomes by statin use: A systematic review and meta-analysis of randomized clinical trials

Morten Rix Hansen<sup>1,2</sup> | Asbjørn Hróbjartsson<sup>3,4,5</sup> | Anton Pottegård<sup>1,6</sup> | Per Damkier<sup>2,4</sup> | Kenneth Grønkjær Madsen<sup>1</sup> | Manan Pareek<sup>7,8</sup> | Morten Olesen<sup>1</sup> | Jesper Hallas<sup>1,2</sup>

<sup>1</sup>Clinical Pharmacology and Pharmacy, Department of Public Health, University of Southern Denmark, Odense, Denmark

<sup>2</sup>Department of Clinical Biochemistry and Pharmacology, Odense University Hospital, Odense, Denmark

<sup>3</sup>Centre for Evidence-Based Medicine Odense, Odense University Hospital, Odense, Denmark

<sup>4</sup>Department of Clinical Research, University of Southern Denmark, Odense, Denmark

<sup>5</sup>Odense Explorative Patient Data Network (OPEN), Odense University Hospital, Odense, Denmark

<sup>6</sup>Hospital Pharmacy Funen, Odense University Hospital, Odense, Denmark

<sup>7</sup>Department of Cardiology, North Zealand Hospital, Hillerød, Denmark

<sup>8</sup>Department of Internal Medicine, Yale New Haven Hospital, New Haven, CT, USA

### Correspondence

Morten Rix Hansen, Clinical Pharmacology and Pharmacy, University of Southern Denmark, J. B. Winsløws Vej 19, 2, 5000 Odense C, Denmark. Email: mrix@health.sdu.dk

### **Funding information**

This study was funded by the University of Southern Denmark. The funder played no role in the design, conduct or reporting.

### Abstract

**Objective:** To estimate the average outcome postponement (gain in days to an event) for cardiovascular outcomes in a meta-analysis of randomized, controlled statin trials, including any myocardial infarction, any stroke and cardiovascular death.

**Design:** Systematic review of large randomized, placebo-controlled trials of statin use, including a random-effects meta-analysis of all included trials.

**Data sources:** We searched MEDLINE (15 July 2019) and ClinicalTrials.gov (16 October 2019).

**Eligibility criteria for selecting studies:** Randomized, placebo-controlled trials of statin use that included at least 1000 participants. We identified 15 cardiovascular outcomes that were reported in more than 2 trials.

**Results:** We included 19 trials. The summary outcome postponements for the 15 cardiovascular outcomes varied between -1 and 38 days. For four major outcomes, the summary outcome postponement in days was as follows: cardiovascular mortality, 9.27 days (95% CI: 3.6 to 14.91;  $I^2 = 72\%$ ; 9 trials) non-vascular and non-cardiovascular mortality, 1.5 days (95% CI: -2.2 to 5.3;  $I^2 = 0\%$ ; 6 trials) any myocardial infarction 18.0 days (95% CI; 12.1 to 24.1;  $I^2 = 92\%$ ; 15 trials); and any stroke, 6.1 days (95% CI; 2.86 to 9.39;  $I^2 = 66\%$ ; 14 trials).

**Conclusion:** Statin treatment provided a small, average postponement of cardiovascular outcomes during trial duration.

### **KEYWORDS**

cardiovascular endpoints, cholesterol, effect measures, meta-analysis, outcome postponement, statins

### **1** | INTRODUCTION

Although statins have been a subject of trials for over 30 years, controversies about their effect magnitude still exist, and different trials have demonstrated substantial variations in effect size.<sup>1</sup> The effect size of preventive interventions, including statins, is often expressed as the relative risk reduction or number needed to treat (NNT). However, some patients may find it difficult to understand such measures.<sup>1-4</sup> Outcome postponement, that is, the average gain in

Basic Clin Pharmacol Toxicol. 2020;00:1-11.

wileyonlinelibrary.com/journal/bcpt 1

<sup>© 2020</sup> Nordic Association for the Publication of BCPT (former Nordic Pharmacological Society)

#### BCDT Basic & Clinical Pharmacology & To:

event-free time of the study endpoint in all treated, is an alternative way to illustrate the effect of practically any preventive interventions,<sup>5,6</sup> which has shown some promise in terms of patients' understanding.<sup>2</sup>

Our group found an all-cause mortality postponement with statin use of 12.6 days (95% CI; 7.1-18.0) during 5 years of trial duration.<sup>7</sup> The effect of statins may be larger on specific cardiovascular events, and since these drugs were designed to prevent progression of atherosclerosis, all-cause mortality might not be an entirely appropriate measure of their overall effect, especially as severe non-fatal cardiovascular outcomes would impact on patients' quality of life.<sup>8</sup>

The aim of this meta-analysis was to estimate the average outcome postponement on fatal and non-fatal cardiovascular outcomes in randomized studies comparing statins to placebo.

### 2 | METHODS

We systematically reviewed large placebo-controlled trials of statins, calculated the postponement of outcomes and subjected it to a meta-analysis.

### 2.1 | Data sources and searches

We searched MEDLINE (search index date: 15 July 2019) using the following MeSH terms: statins, placebo, and random\*. We also searched ClinicalTrials.gov (search index date: 16 October 2019) using the following terms: "statins" AND "placebo" (interventional). We screened the reference lists of the included papers for relevant publications.

### 2.2 | Study selection

We included randomized trials of at least 1000 patients, in which a statin intervention (any drug) was compared with placebo, with a follow-up of minimum 2 years.

### 2.3 Data extraction and quality assessment

Two authors (MRH and KGM) independently extracted trial characteristics and outcome data from each included trial published in a journal. Any discrepancies were resolved by consensus. The extracted trial characteristics included duration; whether it represented primary, secondary or mixed intervention; and baseline low-density lipoprotein (LDL) cholesterol level. We defined primary prevention trials as trials in which no patients had manifest cardiovascular disease at baseline, secondary prevention trials as those in which all patients had cardiovascular disease, and mixed prevention trials as trials including patients both with and without cardiovascular disease. Two physicians independently performed trial classification. The effect data included hazard ratio (HR), or relative risk (RR), and 95% confidence interval (CI), and the event rate or cumulative events in the placebo group. For trials that reported relative risk (n = 8) instead of hazard ratio as the outcome measure, we used relative risk as a proxy for hazard ratio. These measures are very similar when the cumulative risk is low.<sup>9</sup> We used the 5-year standardized outcome postponements as input to reduce the influence of trial duration on outcome postponement and thereby to reduce the level of heterogeneity as shown in Hansen et al.<sup>7</sup>

Bias of the individual trials was assessed, and outcomes were grouped after type, using Cochrane's risk of bias tool.<sup>10</sup> If the published papers did not contain the essential parameters for our model, for example, mean trial follow-up, we contacted the authors. Five groups provided additional information. We followed PRISMA guidelines for systematic literature review and meta-analysis.<sup>11</sup>

## **2.4** | Data synthesis and analysis: postponement of outcomes in single trials

We calculated postponement of outcomes in each trial using two different methods, a mathematical modelling of the area between survival curves and a pixel counting of the area. We used linear regression to compare model-derived estimates with the corresponding estimates derived by pixel counting. Details of the two methods have been presented previously.<sup>7</sup> A description is given in Appendices A, B and C in the supplementary file.

### 2.5 | Data synthesis and analysis: metaanalysis

We performed meta-analyses on postponement of cardiovascular events using inverse variance weighting and random-effects models (Stata 15, Stata Corp, Texas, USA). We used the 5-year standardized outcome postponements as input. Finally, to assist in the interpretation of the postponement meta-analysis, we performed a HR-based meta-analysis of each cardiovascular event.

In order to account for heterogeneity by trial characteristics, we subgrouped according to high vs low overall risk of bias. In addition, we analysed trials according to the purpose of prevention, whether it be primary, secondary or mixed.

### 2.6 | Cardiovascular outcomes

We selected categories of cardiovascular outcomes that had been investigated in three trials or more. These included cardiac death, cardiovascular death, death from coronary heart disease, any myocardial infarction, non-fatal myocardial infarction, any cardiovascular event, any coronary event, unstable angina, coronary revascularization, non-fatal stroke, fatal stroke, any stroke, death from non-vascular and noncardiovascular causes, hospitalization for unstable angina and hospitalization for heart failure.

We categorized outcomes as "coronary revascularization" if reported as follows: coronary revascularization, revascularization procedures, percutaneous coronary intervention (PCI), coronary artery bypass graft surgery (CABG), and PCI or CABG. We categorized outcomes as "any myocardial infarction" if reported as follows: any myocardial infarction and death from CHD or non-fatal myocardial infarction. We categorized outcomes as "non-cardiovascular death" if reported as follows: death from non-cardiovascular causes and death from non-vascular causes. We categorized outcomes as "any stroke" if reported as follows: any stroke, fatal stroke and non-fatal cerebrovascular events. Outcomes were combined in this way if they, by clinical reasoning, were thought to have large overlap.

The systematic review was registered in PROSPERO [CRD42016037507].

### 2.7 | Patient involvement

Patients were not involved in the planning or conduct of the study.

### 3 | RESULTS

We identified 120 potentially eligible trials of which 101 were excluded (Figure 1), leaving 19 trials that met our inclusion criteria. The basic characteristics of the trials are reported in Table 1. Of the 19 trials, four (21%) were for primary prevention, six (32%) were for secondary prevention, and nine (47%) were for mixed prevention.

Table 2 shows the results of the meta-analyses grouped by cardiovascular outcome. The modelled outcome postponement for the four major outcomes was (standardized to 5 years of trial duration), cardiovascular mortality 9.3(95% CI: 3.6 to 14.9;  $I^2 = 72\%$ ; trials), non-vascular and non-cardiovascular mortality 1.5 days (95% CI: -2.2 to 5.3;  $I^2 = 0\%$ ; 6 trials), any myocardial infarction 18.0 days (95% CI; 12.1 to 24.1;  $I^2 = 92\%$ ; 15 trials) and any stroke 6.1 days (95% CI: 2.9 to 9.4; 14 trials). Forest plots for these estimates are presented in Figures 2-5, and the remaining forest plots included in our analysis are shown as Figures S3-S13.

Table 3 presents the results of modelled outcome postponement from the individual trials (standardized to a 5-year trial duration). The largest gain in outcome postponement was found for any cardiovascular event in the SPARCL trial, that is, 83 days (95% CI; 54 to 109). The least favourable outcome was found in the 4D trial for any stroke, -25.0 (-72.0 to 7.7). Figure S1 presents the non-standardized outcome postponements, and corresponding results obtained by the use of the Pixel Counting Method are shown in Figure S2. We found a strong agreement between modelled outcome and corresponding estimates from pixel counting, with a slope of 0.95 with linear regression.

When subgrouping on trial duration, the postponement was substantially larger among trials with a duration above  $\geq 5$  years than below < 5 years, 18.6 days vs 6.3 days, respectively.

All included trials were very large, with accessible protocols, concealed allocation and blinding. All trials had a low overall risk of bias as evaluated by the Cochrane risk of bias tool. No trials were assessed as high risk of attrition bias; only two trials were assessed as unclear, the rest were assessed as low risk of bias.

Treatment switches are a concern as some trials described varying percentages of patients (range, 4.8%-25.4%) assigned to the placebo group switching to statin treatment, or were assigned to the statin group, but stopped their treatment. We analysed treatment switches with respect to any myocardial infarction. Outcome postponement was 16.3 days (CI, 10.0-22.7) in the nine trials with high cumulative incidence (>4%) of treatment switches, 73.4 days (CI, 54.1-92.7) in the single trial with a low degree of switching, and 16.9 days (PI, 6.5-27.4) in the 5 trials with an unclear degree of switching.

All trials included in this meta-analysis were analysed using the intention-to-treat principle which protects against bias due to difference in prognosis between patients switching treatment groups and not, but the procedure is conservative and may bias the effect estimate towards the null value. Some of the included trials reported large proportions of patients switching from the placebo group to the statin group,

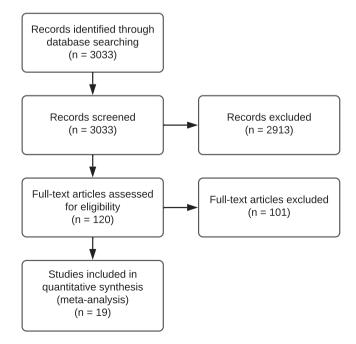


FIGURE 1 Flow chart of included studies

|                                    |   | e                        | Number of patients | patients |                    |  | LDL-C difference at 1 y,                          |
|------------------------------------|---|--------------------------|--------------------|----------|--------------------|--|---|
| Trial name                         | Statin and daily dose   | Lype of<br>prevention    | Statin             | Placebo  | Trial duration (y) | Baseline LDL-C<br>(mmol/L) <sup>8,18</sup> | compared to baseline<br>(mmol/L)§ <sup>8,18</sup> |
| ASCOT-LLA <sup>19</sup>            | Atorvastatin (10 mg)  | Mixed                    | 5168               | 5137     | 3.5                | 3.44                                       | -1.07   |
| <sup>a</sup> CARDS <sup>20</sup>   | Atorvastatin (10 mg)  | Primary                  | 1428               | 1410     | 4.75               | 3.03                                       | -1.14   |
| ASPEN <sup>18</sup>                | Atorvastatin (10 mg)  | Mixed                    | 1211               | 1199     | 4.25               | 2.93                                       | -0.99   |
| $4D^{21}$                          | Atorvastatin (20 mg)  | Mixed                    | 619                | 636      | 6                  | 3.25                                       | -0.89   |
| SPARCL <sup>22</sup>               | Atorvastatin (80 mg)  | Secondary                | 2365               | 2366     | 9                  | 3.44                                       | NA  |
| <sup>a</sup> WOSCOPS <sup>23</sup> | Pravastatin (40 mg)   | Mixed                    | 3302               | 3293     | 9                  | 4.96                                       | -1.07   |
| $^{\rm a}{ m CARE}^{24}$           | Pravastatin (40 mg)   | Secondary                | 2081               | 2078     | 5.5                | 3.58                                       | -1.03   |
| <sup>a</sup> LIPID <sup>25</sup>   | Pravastatin (40 mg)   | Secondary                | 4512               | 4502     | 6.63               | 3.88                                       | -1.03   |
| PROSPER <sup>26</sup>              | Pravastatin (40 mg)   | Mixed                    | 2891               | 2913     | 3.7                | 3.79                                       | -1.04   |
| CORONA <sup>27</sup>               | Rosuvastatin (10 mg)  | Secondary                | 2497               | 2514     | 3                  | NA   | NA  |
| GISSI-HF <sup>28</sup>             | Rosuvastatin (10 mg)  | Mixed                    | 2285               | 2289     | 4.5                | 3.06                                       | -0.92   |
| AURORA <sup>29</sup>               | Rosuvastatin (10 mg)  | Mixed                    | 1389               | 1384     | 5                  | 2.58                                       | -0.99   |
| JUPITER <sup>30</sup>              | Rosuvastatin (20 mg)  | Primary                  | 8901               | 8901     | 4.5                | 2.7  | -1.09   |
| $4S^{31}$                          | Simvastatin (10-40 mg)  | Secondary                | 2221               | 2223     | 5.8                | 4.88                                       | -1.77   |
| <sup>a</sup> HPS <sup>32</sup>     | Simvastatin (40 mg)   | Mixed                    | $10\ 269$          | 10 267   | 9                  | 3.38                                       | -1.29   |
| <sup>a</sup> ALERT <sup>33</sup>   | Fluvastatin (40 mg)   | Mixed                    | 1050               | 1052     | 6                  | 4.14                                       | -0.84   |
| <sup>a</sup> LIPS <sup>34</sup>    | Fluvastatin (80 mg)   | Secondary                | 844                | 833      | 4                  | 3.42                                       | -0.92   |
| <sup>a</sup> AFCAPS <sup>35</sup>  | Lovastatin (20-40 mg)   | Primary                  | 3304               | 3301     | 9                  | 3.89                                       | -0.94   |
| <sup>a</sup> HOPE <sup>36</sup>    | Rosuvastatin (10 mg)  | Primary                  | 6361               | 6344     | 7.46               | 3.31                                       | -1.02   |
| Note: All were randomized          | <i>Note:</i> All were randomized trials comparing a statin vs placebo, $\geq$ 1000 patients, with a follow-up of minimum 2 y. | 0 patients, with a follo | w-up of minimu     | m 2 y.   |                    |  |   |

Abbreviations: LDL-C, low-density lipoprotein-cholesterol; LDL-C, low-density lipoprotein-cholesterol; NA, not available.

 $^{\$} \mathrm{The}\ \mathrm{LDL-C}$  is the difference between the statin group and the placebo group at 1 y.

<sup>a</sup>RR used instead of HR.

TABLE 1 Characteristics of the included trials

4

BCPT

**TABLE 2** Meta-analyses of postponement of 15 different cardiovascular outcomes

| Subgroup                             | Number<br>of trials | Non-standardized<br>outcome postponement,<br>days (95% CI) | I <sup>2</sup> (%) | Outcome postponement<br>standardized to 5 y,<br>days (95% CI) | I <sup>2</sup> (%) | HR-based meta-<br>analysis, HR (95%<br>CI) | I <sup>2</sup> (%) |
|--------------------------------------|---------------------|--|--------------------|---|--------------------|--|--------------------|
| Cardiac death                        | 4                   | 11.6 (-0.8 to 24.0)  | 65                 | 12.2 (-0.5 to 25.0)   | 71                 | 0.77 (0.62 to 0.95)                        | 16                 |
| Cardiovascular mortality             | 9                   | 11.9 (4.0 to 19.7)   | 80                 | 9.3 (3.6 to 14.9)   | 72                 | 0.85 (0.77 to 0.95)                        | 64                 |
| Death from CHD                       | 4                   | 11.9 (5.1 to 18.7)   | 56                 | 10.1 (5.0 to 5.2)   | 40                 | 0.76 (0.68 to 0.85)                        | 0                  |
| Any myocardial infarction            | 15                  | 19.8 (13.7 to 25.8)  | 90                 | 18.0 (12.1 to 24.0)   | 92                 | 0.71 (0.66, 0.76)                          | 38                 |
| Non-fatal myocardial infarction      | 10                  | 24.6 (14.6 to 34.7)  | 90                 | 19.9 (13.5 to 26.4)   | 82                 | 0.69 (0.61 to 0.78)                        | 65                 |
| Any cardiovascular event             | 4                   | 39.2 (16.8 to 61.5)  | 84                 | 38.0 (15.5 to 60.5)   | 84                 | 0.77 (0.70 to 0.84)                        | 26                 |
| Any coronary event                   | 5                   | 20.7 (8.7 to 32.64)  | 82                 | 21.7 (14.3 to 29.2)   | 46                 | 0.73 (0.61 to 0.87)                        | 75                 |
| Unstable angina                      | 4                   | 4.4 (-1.0 to 9.8)  | 71                 | 3.1 (-0.7 to 6.8)   | 63                 | 0.84 (0.74 to 0.95)                        | 0                  |
| Coronary revascularization           | 12                  | 21.9 (13.3 to 30.4)  | 91                 | 16.5 (9.6 to 23.4)  | 92                 | 0.72 (0.66, 0.78)                          | 43                 |
| Non-fatal stroke                     | 5                   | 5.1 (2.4 to 7.7)   | 1                  | 6.6 (3.5 to 9.8)  | 0                  | 0.89 (0.73 to 1.10)                        | 53                 |
| Fatal stroke                         | 3                   | 1.4 (-10.7 to 13.4)  | 81                 | -0.6 (-11.8 to 10.6)  | 75                 | 1.19 (0.52 to 2.71)                        | 82                 |
| Any stroke                           | 14                  | 6.6 (3.1 to 10.0)  | 63                 | 6.1 (2.9 to 9.4)  | 66                 | 0.85 (0.76 to 0.96)                        | 62                 |
| Death from non-CV causes.            | 6                   | 1.2 (-3.6 to 5.9)  | 0                  | 1.5 (-2.2 to 5.3)   | 0                  | 0.97 (0.90 to 1.05)                        | 0                  |
| Hospitalizations for unstable angina | 3                   | 5.3 (-2.4 to 13.0)   | 76                 | 8.1 (-2.8 to 19.1)  | 71                 | 0.88 (0.81 to 0.95)                        | 0                  |
| Hospitalizations for heart failure   | 3                   | 5.0 (-1.5 to 11.6)   | 0                  | 8.3 (-3.4 to 20.1)  | 0                  | 0.94 (0.87 to 1.01)                        | 0                  |

Abbreviations: 95% CI, 95% confidence interval; CHD, coronary heart disease; CV, cardiovascular; HR, hazard ratio.

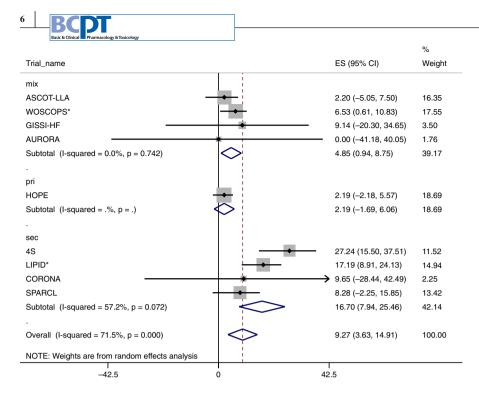
or patients who were in the statin group, but ceased treatment (range, 4.8%-32%). For any myocardial infarction, outcome postponement was 16.3 days (95% CI; 100-22.7) in the nine trials with high cumulative incidence (>4%) of treatment switches, 55.4 days (95% CI; 40.9-70.0) in the single trial with a low degree of switching and 13.4 days (95% CI; 6.5-20.3) in the five trials with an unclear degree of switching.

### 4 | DISCUSSION

In this meta-analysis of 19 large randomized, controlled trials, we demonstrated that statin treatment resulted in small average outcome postponement for cardiovascular endpoints. Since statins primarily prevent progression of atherosclerosis,<sup>8</sup> we anticipated that the postponement for strictly cardiovascular outcomes would be larger than for all-cause death. In general, our findings were consistent with this model of understanding; postponements were slightly more pronounced for cardiac outcomes than for all-cause mortality, and strictly non-vascular outcomes were not postponed at all. As expected, the effect of statin therapy on stroke prevention was modest. For four major outcomes, that is, cardiovascular mortality, non-cardiovascular mortality, any myocardial infarction and any stroke, the summary outcome postponement was 9.3, 1.5, 18.0 and 6.1 days, respectively, when standardized to 5 years of trial duration.

When we stratified according to prevention type, we found the largest postponement in the secondary prevention group, which was expected. Our HR-based meta-analysis showed particularly large relative risk reductions for cardiovascular mortality and non-fatal myocardial infarction. Although generated from the same source data, the magnitude of the relative risk reductions and the corresponding outcome postponement values may seem contradictory. A key factor in understanding this apparent discrepancy is that outcomes rates are generally low in these trials. Consequently, a large relative risk reduction that represents a modest absolute risk reduction translates into a small outcome postponement.

Outcome postponement has been widely appraised as a tool for conveying the effect of preventive treatment to patients. It appears to be superior to NNT in some respects.<sup>2</sup> Patients show much more responsiveness when being informed by the use of the outcome postponement than by other measures, that is, their preferences with respect to accepting or rejecting a proposed drug intervention changes when they are presented with different values for the postponement. For NNT, a similar proportion of patients accepts treatment, whether they are presented with values between 10 and 400.<sup>2</sup> It has been demonstrated that patients are more responsive to information conveyed through outcome postponement, that is, their chance of accepting a treatment increases when they are presented with higher values of outcome postponement. On the other hand, even extreme differences in the presented values of NNT do not lead to greater or lower rates of treatment acceptance.<sup>2</sup> A recent study randomized practices to use either absolute risk reduction or outcome postponement, when informing patients about the effect of statins. The study



**FIGURE 2** Forest plots of postponement of cardiovascular mortality standardized to 5 y of trial duration, grouped according to prevention type. Mix, mixed prevention; Sec, secondary prevention

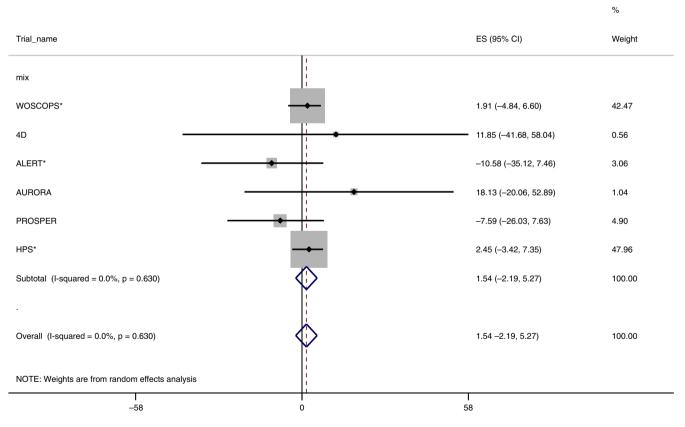


FIGURE 3 Forest plots of postponement of death from non-vascular and non-cardiovascular mortality standardized to 5 y of trial duration, grouped according to prevention type. Mix, mixed prevention. \*RR used instead of HR

found a markedly lower proportion of patients redeeming their prescriptions if outcome postponement was used, even though the presented values reflected the same effect magnitude.<sup>12</sup> A survey examined which threshold of absolute risk reduction and outcome postponement that would be required

for the patients to accept preventive drugs. The lowest effect for patients to accept a hypothetical cholesterol-lowering drug varied, depending on their risk profile, from 20% to 30% in absolute risk reduction, and from 12 to 18 months on outcome postponement.<sup>13</sup> Few, if any, preventive drugs FIGURE 4 Forest plots of postponement of any myocardial infarction, standardized to 5 y of trial duration, grouped according to prevention type. Mix, mixed prevention; Pri, Primary prevention; Sec, secondary prevention. \*RR used instead of HR

FIGURE 5 Forest plots of postponement of any stroke, standardized to 5 y of trial duration, grouped according to prevention type. Mix, mixed prevention; Pri, Primary prevention; Sec, secondary prevention. \*RR used instead of HR

can demonstrate such effects. Thus, there might be a gap between reality and patient expectations pertaining to the effect of preventive drugs.

AURORA

PROSPER

JUPITER

HOPE

sec LIPID\*

CARE\*

SPARCL

Subtotal (I-squared = 66.8%, p = 0.004)

Subtotal (I-squared = 82.0%, p = 0.004)

Subtotal (I-squared = 11.2%, p = 0.324)

Overall (I-squared = 65.8%, p = 0.000)

NOTE: Weights are from random effects analysis -72

HPS\*

pri CARDS\*

The main limitation of using outcome postponement is the inability of the measure to capture the benefit of continued treatment in the decades after trial termination, although this is a limitation that applies to all effect measures

currently used.<sup>7</sup> The outcome postponement will continue to grow after trial termination as long as the survival curves are separated. Unfortunately, estimating the effect of continued statin treatment is difficult and depends heavily on untestable assumptions. For instance, some attempts to estimate the outcome postponement after trial termination assumed that the HR achieved during the trial will remain applicable

72

٢

0

-8.21 (-35.82, 10.21) 1.78

-1.84 (-18.85, 11.69) 3.53

11.63

44.12

6.51

13.22

14.72

34.46

10.61

7.49

3.32

21.42

100.00

12.58 (7.54, 17.14)

2.09 (-4.38, 8.55)

16.08 (3.67, 23.17)

7.39 (3.23, 10.17)

2.73 (0.45, 4.37)

6.97 (1.57, 12.38)

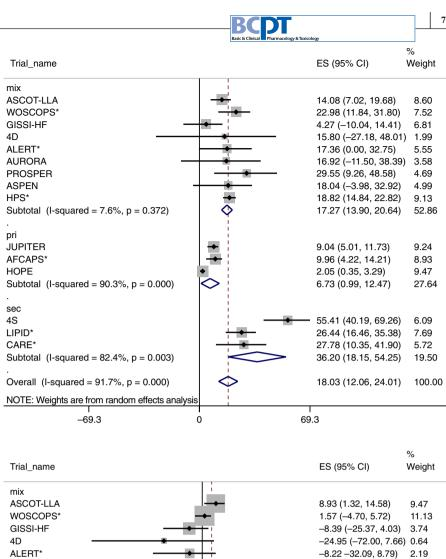
6.30 (0.00, 11.30)

10.83 (1.04, 18.21)

18.06 (1.12, 32.92)

8.80 (3.77, 13.84)

6.12 (2.86, 9.39)



| <u> </u>   | Basic & Clinical Pha               | armacolog | y & Toxicology         |                           |                     | 1                      |                        |                      |                        |                     |                     |                         |                     |                      |                   |                     |                     |                       |                        |                            |                      |
|--|------------------------------------|-----------|------------------------|---------------------------|---------------------|------------------------|------------------------|----------------------|------------------------|---------------------|---------------------|-------------------------|---------------------|----------------------|-------------------|---------------------|---------------------|-----------------------|------------------------|----------------------------|----------------------|
|  | Unstable<br>angina                 |           | 8.0 (-34.3 to<br>31.5) | ı                         |                     | ı                      | ī                      | ı                    | 19.1 (-1.5 to<br>37.0) |                     |                     | ı                       |                     |                      |                   |                     |                     | ı                     |                        | 7.3 (1.1 to<br>11.7)       | 1.0 (-1.8 to<br>2.9) |
|  | Any coronary<br>event              |           | 19.3 (9.3 to 27.3)     | 23.3 (5.8 to 35.8)        | I                   |                        | 32.2 (20.6 to<br>41.6) | 1                    |                        |                     | I                   | 26.7 (-13.1 to<br>61.0) | 1                   | I                    | I                 |                     | I                   |                       |                        | 13.8 (4.4 to 21.6)         | 1                    |
| confidence interval  | Any<br>cardiovascular<br>event     |           |                        | 47.9 (22.2 to 67.8)       |                     |                        | 59.4 (38.5 to 78.2)    | ı                    |                        |                     | 32.4 (6.4 to 54.5)  |                         | 1                   | ı                    | 1                 |                     | ı                   |                       |                        | 16.2 (5.8 to 24.8)         | 1                    |
| of trial duration, with 95%  | Non-fatal myocardial<br>infarction |           |                        |                           | 1                   | 15.8 (-27.2 to 48.0)   | 15.5 (8.2 to 20.7)     | 18.0 (8.0 to 26.7)   | 22.7 (5.9 to 35.7)     |                     | 16.0 (-3.4 to 32.2) |                         | 1                   | 16.9 (-11.5 to 38.4) | 9.7 (6.3 to 11.7) | 55.4 (40.2 to 69.3) | 18.8 (14.8 to 22.8) | 17.4 (0.0 to 32.7)    |                        |                            | 1                    |
| Results of outcome postponement calculations from the mathematical model standardized to 5 y of trial duration, with 95% confidence interval | Any myocardial infarction          |           | 14.1 (7.0 to 19.7)     | -                         | 18.0 (-4.0 to 32.9) | 15.8 (-27.2 to 48.0)   | 1                      | 23.0 (11.8 to 31.8)  | 27.8 (10.3 to 41.9)    | 26.4 (16.5 to 35.4) | 29.5 (9.3 to 48.6)  | -                       | 4.3 (-10.0 to 14.4) | 16.9 (-11.5 to 38.4) | 9.0 (5.0 to 11.7) | 55.4 (40.2 to 69.3) | 18.8 (14.8 to 22.8) | 17.4 (0.0 to 32.7)    | 1                      | 10.0 (4.2 to 14.2)         | 2.1 (0.4 to 3.3)     |
| ons from the mathemat  | Death from<br>CHD                  |           |                        |                           | I                   | 1                      | 1                      | 5.6 (0.2 to 9.4)     | 10.5 (-2.6 to<br>20.6) | 14.3 (7.1 to 20.9)  | 13.8 (0.6 to 24.2)  | 1                       | ı                   | I                    | I                 | ı                   | ı                   |                       |                        |                            |                      |
| ostponement calculation  | Cardiovascular<br>death            |           | 2.2 (-5.1 to 7.5)      |                           | I                   |                        | 8.3 (-2.2 to 15.9)     | 6.5 (0.6 - 10.8)     |                        | 17.2 (8.9 to 24.1)  | I                   | 9.7 (-28.4 to 42.5)     | 9.1 (-20.3 to 34.7) | 0.0 (-41.2 to 40.0)  | I                 | 27.2 (15.5 to 37.5) | I                   |                       |                        |                            | 2.2 (-2.2 to 5.6)    |
| Results of outcome p   | Cardiac death                      |           |                        |                           | I                   | 43.6 (-6.7 to<br>83.9) | 0.0 (-8.5 to<br>5.5)   |                      | 1                      |                     | ı                   |                         | ı                   | I                    | I                 | ·                   | ı                   | 17.0 (1.8 to<br>26.9) | 15.6 (–1.6 to<br>24.2) |                            |                      |
| TABLE 3  | Trial name                         | Panel (A) | ASCOT-LLA              | <b>CARDS</b> <sup>a</sup> | ASPEN               | 4D                     | SPARCL                 | WOSCOPS <sup>a</sup> | CARE <sup>a</sup>      | LIPID <sup>a</sup>  | PROSPER             | CORONA                  | GISSI-HF            | AURORA               | JUPITER           | 4S                  | HPS <sup>a</sup>    | ALERT <sup>a</sup>    | LIPS <sup>a</sup>      | <b>AFCAPS</b> <sup>a</sup> | HOPE                 |

HANSEN ET AL.

(Continues)

| Trial name  | Coronary<br>revascularization   | Non-fatal stroke     | Fatal stroke          | Any stroke           | Death from non-CV<br>cause | Hospitalizations<br>for unstable angina | Hospitalizations<br>for heart failure |
|---|---|----------------------|-----------------------|----------------------|----------------------------|---|---------------------------------------|
| Panel (B)   |   |                      |                       |                      |                            |   |                                       |
| ASCOT-LLA   |   | 1                    |                       | 8.9 (1.3 to 14.6)    | 1                          | 1                                       | 1                                     |
| <b>CARDS</b> <sup>a</sup>                                       | 6.6 (-3.4 to 12.5)  |                      |                       | 16.1 (3.7 to 23.2)   |                            | 1                                       |                                       |
| ASPEN   | 1   | 1                    | 1                     | 1                    |                            | 1                                       | 1                                     |
| 4D  |   | -2.3 (-38.4 to 20.5) | -24.0 (-67.2 to -1.2) | -25.0 (-72.0 to 7.7) | 11.9 (-41.7 to 58.0)       | 1                                       | ı                                     |
| SPARCL  | 27.9 (17.3 to 35.4)   | 13.3 (-3.0 to 27.8)  | 6.9 (0.8 to 10.4)     | 18.1 (1.1 to 32.9)   |                            | 1                                       | 1                                     |
| WOSCOPS <sup>a</sup>  | 8.3 (2.5 to 12.5)   | ı                    |                       | 1.6 (-4.7 to 5.7)    | 1.9 (-4.8 to 6.6)          | ı                                       | I                                     |
| $CARE^{a}$  | 43.2 (23.8 to 59.6)   | 1                    |                       | 10.8 (1.0 to 18.2)   | 1                          | 1                                       | 1                                     |
| $LIPID^{a}$   | 21.8 (10.9 to 30.6)   | ı                    | ı                     | 6.3 (0.0 to 11.3)    |                            | 19.5 (6.5 to 31.0)                      | ı                                     |
| PROSPER   | 4.2 (-6.0 to 10.7)  | 1.1 (-14.4 to 13.5)  | -3.9 (-14.1 to 1.4)   | -1.8 (-18.8 to 11.7) | -7.6 (-26.0 to 7.6)        | 1                                       | 5.2 (-10.3 to<br>16.7)                |
| CORONA  | 1   | ı                    | 1                     |                      |                            | 4.7 (-14.1 to 18.0)                     | 34.5 (-7.5 to<br>70.2)                |
| GISSI-HF  | ,   | 1                    | ,                     | -8.4 (-25.4 to 4.0)  | ,                          | 1                                       | 8.4 (-24.8 to<br>36.8)                |
| AURORA  | 2.9 (-33.1 to 32.5)   | ı                    |                       | -8.2 (-35.8 to 10.2) | 18.1 (-20.1 to 52.9)       | ı                                       | I                                     |
| JUPITER   | 1   | 6.7 (2.8 to 9.4)     | 1                     | 7.4 (3.2 to 10.2)    | 1                          | 2.6 (-0.6 to 4.3)                       | ı                                     |
| 4S  | 51.2 (35.7 to 63.9)   | ı                    | 1                     | ı                    |                            | ı                                       | Basic                                 |
| HPS <sup>a</sup>  | 18.6 (13.6 to 23.6)   | ı                    | 1                     | 12.6 (7.5 to 17.1)   | 2.4 (-3.4 to 7.3)          | 1                                       | & Clinical                            |
| ALERT <sup>a</sup>  | 6.2 (-9.2 to 15.8)  | ı                    | ı                     | -8.2 (-32.1 to 8.8)  | -10.6 (-35.1 to 7.5)       | ı                                       | Pharma                                |
| LIPS <sup>a</sup>   | 1   | ı                    | ,                     | I                    | I                          | 1                                       | scology &1                            |
| AFCAPS <sup>a</sup>   | 13.4 (6.1 to 19.6)  | ı                    | 1                     | I                    | ı                          | 1                                       | foxicology<br>I                       |
| HOPE  | 2.3 (0.4 to 3.8)  | ı                    |                       | 2.7 (0.5 to 4.4)     |                            |   | ı                                     |
| Abbreviations: CHD, coro<br><sup>a</sup> RR used instead of HR. | Abbreviations: CHD, coronary heart disease; CV, cardiovascular. <sup>9</sup> RR used instead of HR. | ovascular.           |                       |                      |                            |   |                                       |

TABLE 3 (Continued)

HANSEN ET AL.

9

B

### 

after trial termination, and that patients will continue statin treatment with near-perfect adherence, something that has proven unrealistic in most drug utilizations studies.<sup>14,15</sup>

As an indicator of what a realistic outcome postponement for all-cause mortality could be for long-term statin treatment, we used the long-term follow-up on the WOSCOPS trial by Ford et al,<sup>16</sup> demonstrating a hazard ratio for all-cause mortality of 0.87 (CI 95% 0.80-0.94). We calculated outcome postponement for the 20-year follow-up by using variables available in the paper, estimating an outcome postponement of 152 days (95% CI; 70-236 days) for 20 years. The patients were kept on placebo for the duration of the trial (6 years). Information of treatment after trial termination was not provided. Given the age of typical statin initiators, 20 years seem like a realistic duration for statin treatment until end of life.

A large proportion of patients receive statins as secondary prevention initiated late in life, for example, by having their first acute myocardial infarction in their eighties. Our results indicate that with their limited life expectancy in mind, these patients are not likely to gain a substantial OP, regardless of their adherence. Støvring et al<sup>17</sup> estimated that lifelong statin treatment was associated with gains in survival ranging from 3 to 11 months.

A second limitation in our study is the varying trial duration between the trials. We have displayed the results both standardized and non-standardized. For the short-term trials, this implicates an assumption that the effect observed during the trial running time can be extrapolated to 5 years.

When assessing heterogeneity among the different outcomes, we found moderate-to-high heterogeneity. The degree of heterogeneity should be considered when evaluating the results. Moderate-to-high heterogeneity could indicate grouping of trials that do not examine the same biological effect, or that the patients included varies according to baseline characteristic, for example age, previous ischaemic heart disease or treatment type. Our aim was to estimate the overall effect of statins on cardiovascular and non-cardiovascular outcomes; therefore, we have chosen to display the results even though there is a moderate-to-high heterogeneity. By standardizing according to trial duration, the level of heterogeneity drops in Table 2. Furthermore, as shown in Figure S1A in the supplementary file, the level of heterogeneity decreases after subgrouping according to prevention type.

We envision three policy implications for the modelling of outcome postponement. Firstly, we suggest it should be calculated on all new trials to facilitate comparison of effects and incorporated into new guidelines. Secondly, it should be implemented in clinical practice when communicating treatment effects to patients. And finally, the use of outcome postponement could support prescribers in withholding treatment for patients with a short life expectancy or those who have proven intolerant. Future analyses of subgroups within trials might identify patients with a particularly large or small outcome postponement and thereby make it possible to target the optimal patient population better. In conclusion, statin treatment did postpone cardiovascular events, but the effect magnitude was small when measured in outcome postponement.

### ACKNOWLEDGEMENTS

We would like to thank the CTT Secretariat (especially Dr Colin Baigent and Christina Reith) who helped obtain the mean follow-up time for the following trials; 4S, ASPEN. We thank Dr Stuart Pocock from the ASPEN trial and Dr Terje Pedersen from the 4S trial. We also thank Dr Helen Colhoun from the CARDS trial, Dr Donata Lucci from the GISSI-HF trial and Dr Frank Sacks, Dr Brian Claggett and Dr Marc Pfeffer from the CARE trial, all of whom helped us access the mean follow-up time for the respective trials.

### **CONFLICT OF INTEREST**

All authors have completed the ICMJE uniform disclosure form at www.icmje.org/coi\_disclosure.pdf and declare: Dr Hansen and Dr Hallas report grants from Pfizer, paid to our employer, outside the submitted work; Dr Hansen received speaking honoraria from Novartis outside the submitted work; Dr Pareek reports the following relationships—advisory board and speaking honoraria: AstraZeneca. The remaining authors have nothing to declare.

### AUTHOR CONTRIBUTIONS

All authors have made substantial contributions to conception and design, acquisition of data, or analysis and interpretation of data. They have all participated in drafting of the paper or revising it critically for important intellectual content. All authors have read and approved the final version of the manuscript.

### ORCID

Morten Rix Hansen D https://orcid.org/0000-0002-1582-7866

### REFERENCES

- Taylor FC, Huffman M, Ebrahim S. Statin therapy for primary prevention of cardiovascular disease. *JAMA*. 2013;310(22): 2451-2452.
- Christensen PM, Brosen K, Brixen K, Andersen M, Kristiansen IS. A randomized trial of laypersons' perception of the benefit of osteoporosis therapy: number needed to treat versus postponement of hip fracture. *Clin Ther*. 2003;25(10):2575-2585.
- Hux JE, Naylor CD. Communicating the benefits of chronic preventive therapy does the format of efficacy data determine patients' acceptance of treatment? *Med Decis Making*. 1995;15(2):152-157.
- Malenka DJ, Baron JA, Johansen S, Wahrenberger JW, Ross JM. The framing effect of relative and absolute risk. *J Gen Intern Med*. 1993;8(10):543-548.
- Laupacis A, Sackett DL, Roberts RS. An assessment of clinically useful measures of the consequences of treatment. *N Engl J Med.* 1988;318(26):1728-1733.
- Wright JC, Weinstein MC. Gains in life expectancy from medical interventions—standardizing data on outcomes. *N Engl J Med.* 1998;339(6):380-386.

- Hansen MR, Hróbjartsson A, Pottegård A, et al. Postponement of death by statin use: a systematic review and meta-analysis of randomized clinical trials. *J Gen Intern Med.* 2019;34(8): 1607–1614.
- Trialists CT. Efficacy and safety of more intensive lowering of LDL cholesterol: a meta-analysis of data from 170 000 participants in 26 randomised trials. *The Lancet*. 2010;376(9753):1670-1681.
- Rothman KJ. *Epidemiology: An Introduction*. 1, 2nd ed. Oxford, UK: Oxford University Press, Inc; 2012: (63–64).
- Higgins JPT, Green S. Cochrane Handbook for Systematic Reviews of Interventions, 1. Chichester, UK: John Wiley & Sons Ltd; 2008: (187–235).
- Liberati A, Altman DG, Tetzlaff J, et al. The PRISMA Statement for reporting systematic reviews and meta-analyses of studies that evaluate health care interventions: explanation and elaboration. *PLoS Medicine*. 2009;6(7):e1000100.
- Harmsen CG, Kristiansen IS, Larsen PV, et al. Communicating risk using absolute risk reduction or prolongation of life formats: cluster-randomised trial in general practice. *Br J Gen Pract*. 2014;64(621):e199-e207.
- Trewby PN, Reddy AV, Trewby CS, Ashton VJ, Brennan G, Inglis J. Are preventive drugs preventive enough? A study of patients' expectation of benefit from preventive drugs. *Clin Med*. 2002;2(6):527-533.
- Shah ND, Dunlay SM, Ting HH, et al. Long-term medication adherence after myocardial infarction: experience of a community. *Am J Med.* 2009;122(10):961.e7-961.e13.
- 15. Chan DC, Shrank WH, Cutler D, et al. Patient, physician, and payment predictors of statin adherence. *Med Care*. 2010;48(3):196-202.
- Ford I, Murray H, Packard CJ, Shepherd J, Macfarlane PW, Cobbe SM. Long-term follow-up of the West of Scotland Coronary Prevention Study. N Engl J Med. 2007;357(15):1477-1486.
- Stovring H, Harmsen CG, Wisloff T, et al. A competing risk approach for the European Heart SCORE model based on cause-specific and all-cause mortality. *Eur J Prev Cardiol.* 2013;20(5):827-836.
- Knopp RH. Efficacy and safety of atorvastatin in the prevention of cardiovascular end points in subjects with type 2 diabetes: the atorvastatin study for prevention of coronary heart disease endpoints in non-insulin-dependent diabetes mellitus (ASPEN). *Diabetes Care*. 2006;29(7):1478-1485.
- Sever PS, Dahlof B, Poulter NR, et al. Prevention of coronary and stroke events with atorvastatin in hypertensive patients who have average or lower-than-average cholesterol concentrations, in the Anglo-Scandinavian Cardiac Outcomes Trial-Lipid Lowering Arm (ASCOT-LLA): a multicentre randomised controlled trial. *Lancet*. 2003;361(9364):1149-1158.
- Colhoun HM, Betteridge DJ, Durrington PN, et al. Primary prevention of cardiovascular disease with atorvastatin in type 2 diabetes in the Collaborative Atorvastatin Diabetes Study (CARDS): multicentre randomised placebo-controlled trial. *The Lancet*. 2004;364(9435):685-696.
- 21. Wanner C, Krane V, März W, et al. Atorvastatin in patients with type 2 diabetes mellitus undergoing hemodialysis. *N Engl J Med.* 2005;353(3):238-248.
- Amarenco P, Bogousslavsky J, Callahan A 3rd, et al. High-dose atorvastatin after stroke or transient ischemic attack. *N Engl J Med*. 2006;355(6):549-559.
- Shepherd J, Cobbe SM, Ford I, et al. Prevention of coronary heart disease with pravastatin in men with hypercholesterolemia. *N Engl* J Med. 1995;333(20):1301-1308.

- 24. Sacks FM, Pfeffer MA, Moye LA, et al. The effect of pravastatin on coronary events after myocardial infarction in patients with average cholesterol levels. *N Engl J Med.* 1996;335(14):1001-1009.
- 25. Prevention of cardiovascular events and death with pravastatin in patients with coronary heart disease and a broad range of initial cholesterol levels. The Long-Term Intervention with Pravastatin in Ischaemic Disease (LIPID) Study Group. NEngl J Med. 1998;339(19):1349-1357.
- Shepherd J, Blauw GJ, Murphy MB, et al. Pravastatin in elderly individuals at risk of vascular disease (PROSPER): a randomised controlled trial. *Lancet*. 2002;360(9346):1623-1630.
- 27. Kjekshus J, Apetrei E, Barrios V, et al. Rosuvastatin in older patients with systolic heart failure. *N Engl J Med.* 2007;357(22):2248-2261.
- Investigators G-HF, Tavazzi L, Maggioni AP, et al. Effect of rosuvastatin in patients with chronic heart failure (the GISSI-HF trial): a randomised, double-blind, placebo-controlled trial. *Lancet*. 2008;372(9645):1231-1239.
- Fellstrom BC, Jardine AG, Schmieder RE, et al. Rosuvastatin and cardiovascular events in patients undergoing hemodialysis. *N Engl* J Med. 2009;360(14):1395-1407.
- Ridker PM, Danielson E, Fonseca FA, et al. Rosuvastatin to prevent vascular events in men and women with elevated C-reactive protein. *N Engl J Med*. 2008;359(21):2195.
- Randomised trial of cholesterol lowering in 4444 patients with coronary heart disease: the Scandinavian Simvastatin Survival Study (4S). *The Lancet*. 1994;344(8934):1383-1389.
- 32. Heart Protection Study Collaborative Group. MRC/BHF Heart Protection Study of cholesterol lowering with simvastatin in 20,536 high-risk individuals: a randomised placebo-controlled trial. *Lancet*. 2002;360(9326):7-22.
- Holdaas H, Fellström B, Jardine AG, et al. Effect of fluvastatin on cardiac outcomes in renal transplant recipients: a multicentre, randomised, placebo-controlled trial. *The Lancet*. 2003;361(9374):2024-2031.
- Serruys PWJC, de Feyter P, Macaya C, et al. Fluvastatin for prevention of cardiac events following successful first percutaneous coronary intervention: a randomized controlled trial. *JAMA J Am Med Assoc.* 2002;287(24):3215-3222.
- Downs JR, Clearfield M, Weis S, et al. Primary prevention of acute coronary events with lovastatin in men and women with average cholesterol levels: results of AFCAPS/TexCAPS. JAMA. 1998;279(20):1615-1622.
- Yusuf S, Lonn E, Pais P, et al. Blood-pressure and cholesterol lowering in persons without cardiovascular disease. *N Engl J Med*. 2016;374(21):2032-2043.

### SUPPORTING INFORMATION

Additional supporting information may be found online in the Supporting Information section.

How to cite this article: Hansen MR, Hróbjartsson A, Pottegård A, et al. Postponement of cardiovascular outcomes by statin use: A systematic review and meta-analysis of randomized clinical trials. *Basic Clin Pharmacol Toxicol*. 2020;00:1–11. <u>https://doi.</u> org/10.1111/bcpt.13485